

June 15, 2020

The General Manager Department of Corporate Services BSE Limited Phiroze Jeejeeboy Towers, Dalal Street, Mumbai – 400001.

Scrip Code: 540268

Dear Sir / Madam,

Subject : Earnings Update.

This is to inform you that the Board of Directors of Dhanvarsha Finvest Limited at its meeting held today i.e., June 15, 2020 had approved Audited Standalone and Consolidated Financial Results for the quarter and year ended March 31, 2020 and the same has been submitted to you.

A copy of the Earning Update for the quarter and year ended March 31, 2020, is attached herewith.

We request you to take the above on record.

Thanking you.

Yours faithfully, For **Dhanvarsha Finvest Limited**

M. Vijay Mohan Reddy Company Secretary Mem. No. ACS 49289

Encl: as above



Dhanvarsha Finvest Limited CIN: L24231MH1994PLC334457

Regd. Off : 2nd Floor, Bldg. No. 4, D J House, Old Nagardas Road, Andheri (E), Mumbai - 400069, MH. Tel: 022 2826 4295 / 6845 7200 | contact@dfltd.in | www.dfltd.in

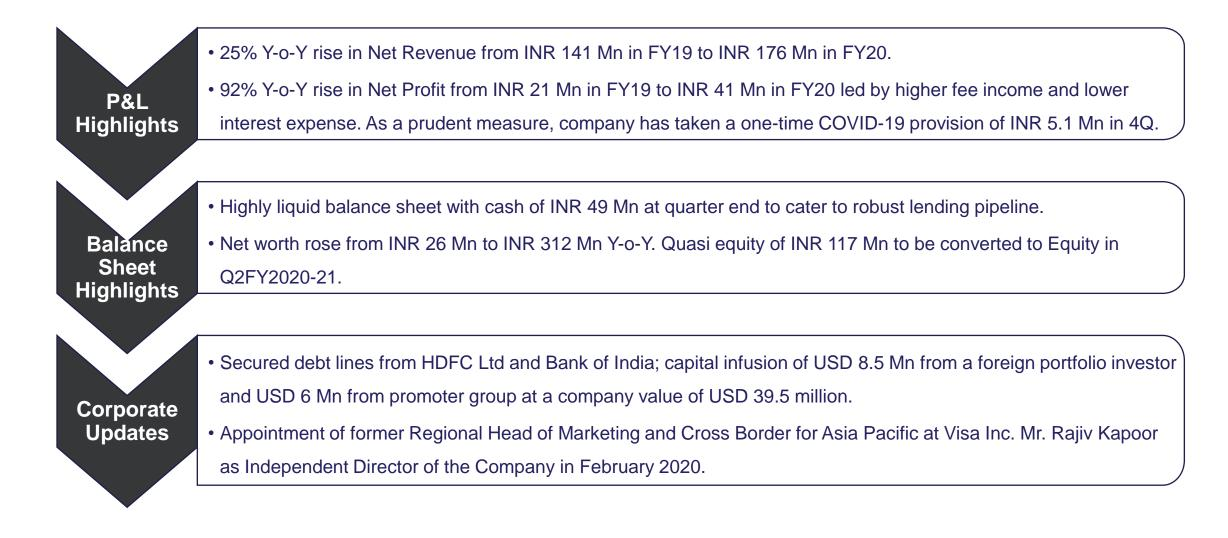


Disclaimer

- This presentation is not a prospectus, a statement in lieu of a prospectus, an offering circular / memorandum, an advertisement, an offer, an invitation to offer or an offer document in terms of the Companies Act, 2013, the Securities and Exchange Board of India (Issue of Capital and Disclosure Requirements) Regulations, 2009, as amended from time to time, or any other applicable law in India. This presentation does not constitute or form part of, and should not be construed as, directly or indirectly, any offer or invitation or inducement to sell or issue any securities or an offer / solicitation of any offer, to purchase or sell any securities.
- This presentation should not be considered as a recommendation that any person should subscribe or purchase any securities of this Company, its subsidiaries and / or the promoter companies/entities of this Company (collectively, the "Group") and should not be used as a basis for any investment decision. The information contained in this presentation is only current as of its date, unless specified otherwise, and has not been independently verified. Please note that, you will not be updated in the event the information in the presentation becomes stale. You must make your own assessment of the relevance, accuracy and adequacy of the information contained in this presentation and make such independent investigation as you may consider necessary or appropriate for such purpose. Moreover, no express or implied representation or warranty is made as to, and no reliance should be placed on, the accuracy, fairness or completeness of the information presented or contained in this presentation. Further, past performance is not necessarily indicative of future results.
- Any opinions expressed in this presentation or the contents of this presentation are subject to change without notice. The presentation should not be construed as legal, tax, investment or other advice. None of the Group or any of its affiliates, advisers or representatives accepts any liability whatsoever for any loss howsoever arising from any information presented or contained in this presentation. Furthermore, no person is authorized to give any information or make any representation which is not contained in, or is inconsistent with, this presentation. Any such extraneous or inconsistent information or representation, if given or made, should not be relied upon as having been authorized by or on behalf of the Group.
- This presentation contains certain statements of future expectations and other forward-looking statements, including those relating to the Group's general business plans and strategy, its future financial conditions, growth prospects and future developments in its sectors and its competitive and regulatory environment. In addition to statements which are forward looking by reason of context, the words such as 'may', 'will', 'should', 'expects', 'plans', 'intends', 'anticipates', 'believes', 'estimates', 'predicts', 'potential' 'continue' and similar expressions identify forward- looking statements. All forward-looking statements are subject to risks, uncertainties and assumptions that could cause actual results, performances or events to differ materially from the results contemplated by the such statements. The factors which may affect the results contemplated by the forward-looking statements could include, inter alia future changes or developments in (i) the Group's business, (ii) the Group's regulatory and competitive environment, (iii) the information technology service sector, and (iv) the political, economic, legal and social conditions in India. Given the risks, uncertainties and other factors, viewers of this presentation are cautioned not to place undue reliance on these forward-looking statements.
- The distribution of this presentation in certain jurisdictions may be restricted by law. Accordingly, any persons in possession of this presentation should inform themselves about and observe any such restrictions.

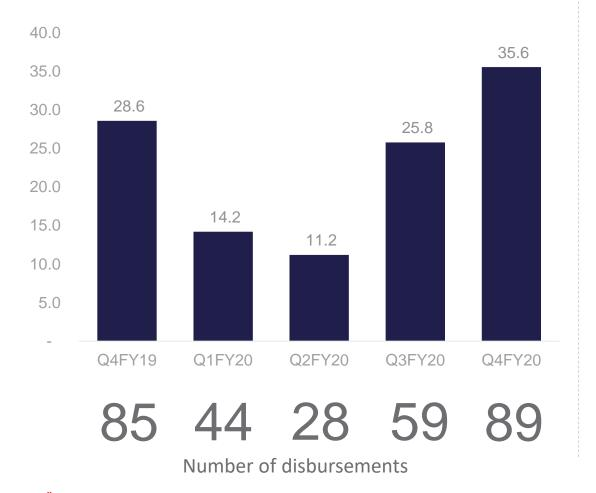
FY20 Update

Highlights of FY20



Disbursals and AUM

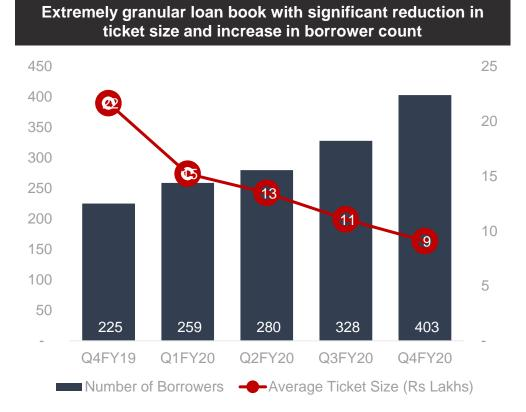
Disbursal Summary (₹ million)



- Disbursements of 35.6 million in 4Q20 vs. 25.8 million in the previous quarter and 28.6 million a year ago.
- AUM has started re-growing again with robust pipeline for on balance sheet lending growth and syndication in retail cash and carry MSME segments.
- Company's focus is on building a secure, granular and high-quality capital efficient loan book with superior risk adjusted margins.

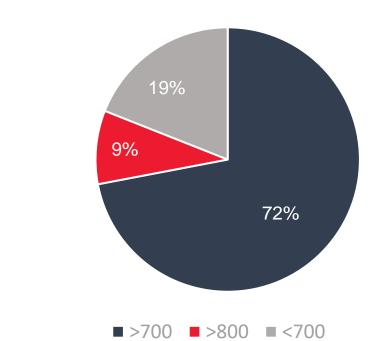
Particulars	Q3 FY20	Q4 FY20
AUM	363 Mn	373 Mn
Avg. Ticket Size	11 Lakhs	9 Lakhs
Avg. Yield	17%	17%
GNPA %	7.0%	4.7%

Portfolio Snapshot – Granularity with Sustainability



- Number of borrowers nearly doubled year over year.
- Increased focus on small ticket loans has brought down average ticket size per customer to Rs. 9 lakhs from Rs. 22 lakhs a year ago.

81% of our borrowers have 700+ CIBIL score

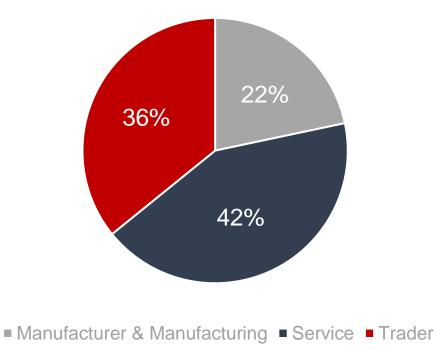


 Strong underwriting criteria with over 80% of borrowers having 700+ CIBIL score.

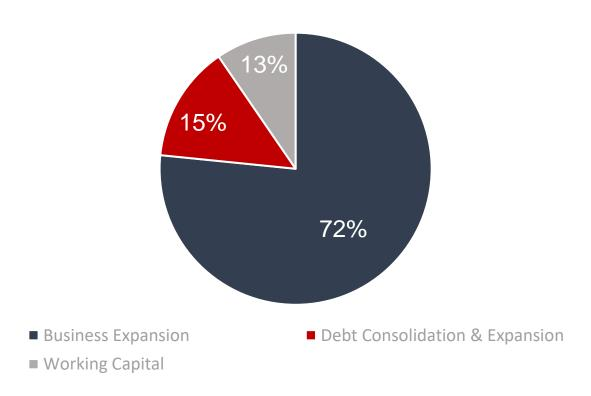
* CIBIL score is a credit assessment which is similar to a FICO score in the US

Portfolio Snapshot – Lending Primarily for Business Expansion

Diversified Portfolio with extremely low concentration risk

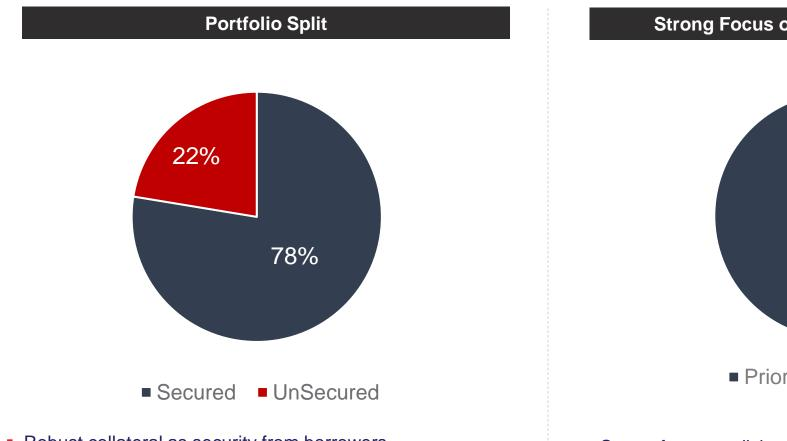


 Almost 80% of the portfolio is geared towards service and trader industries. Borrower use of funds predominantly for business expansion



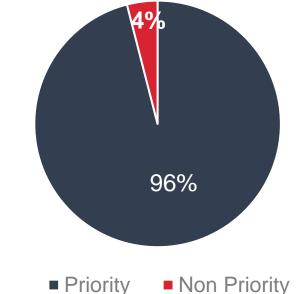
 Borrower use of funds used primarily for income generating business purposes.

Portfolio Snapshot – Strong Focus on PSL



- Robust collateral as security from borrowers.
- Performance of unsecured book is extremely healthy

Strong Focus on Priority Sector Lending



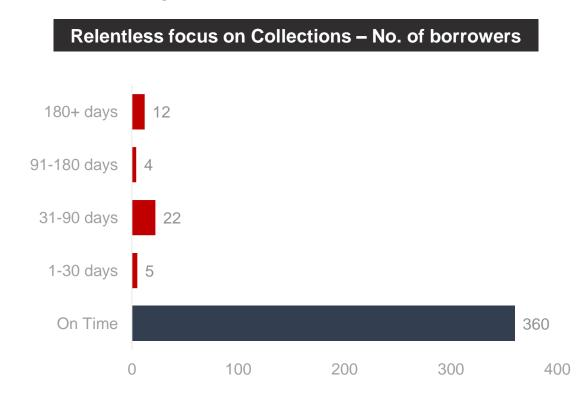
- Strong focus on disbursing loans that qualify for PSL status.
- Will enhance ability to sell down loans and generate liquidity

Asset Quality Snapshot – Relentless Focus

•Major focus of collections team is to resolve early stage delinquent loans (1-30 days) at the earliest.

• Given collection efforts and granular borrower base, normalization ratio of delinquent loans is very high.

 Collections is headed by a former Capital First, Kotak, and HDFC Bank veteran who has more than 15 years experience in recoveries and litigations.



Income Statement

Income Statement (INR Million)	Q4 FY20	FY19	FY20
Operating Income	57.1	190.3	191.0
Less: Finance Cost	4.2	51.8	16.9
Net Income	52.9	138.6	174.1
Other Income	1.4	2.6	1.9
Total Income	54.3	141.2	176.0
Operating Expenses	36.2	87.9	116.9
Provisions	12.9	29.0	3.3
Profit Before Tax	5.2	24.3	55.8
Less: Tax	1.7	2.9	14.8
Profit for the period	3.5	21.3	41.0

 Net Revenue in FY2020 is INR 176 Mn, up 25% Y-o-Y due to increasing disbursements and higher fee income

- Strict cost control even in this phase of growth.
- Total Net Profit of FY2020 almost doubled Y-o-Y despite one time provision of INR 5.1 million in 4Q due to COVID-19.

Balance Sheet

Balance Sheet (INR Million)	FY19	FY20
Financials Assets	489.8	422.4
Cash and Investments	38.0	48.1
Loans	451.6	328.6
Other Financials Assets	0.2	45.8
Non Financials Assets	48.0	62.6
Total Assets	537.8	485.0
Financial Liabilities	261.3	163.2
Trade payables	2.3	3.5
Borrowings	254.1	156.1
Other financial liabilities	4.8	3.6
Non-Financial Liabilities	10.1	9.9
Total Liabilities	271.3	173.1
Equity Share capital	135.0	135.1
Other Equity	131.5	176.8
Total Equity	266.5	311.9
Total Liabilities and Equity	537.8	485.0

- High liquidity in place to fund existing lending pipeline.
- Unlevered balance sheet that will now be harnessed with external debt lines and infusion of equity to augment loan growth.
- With anticipated capital infusion in the second quarter of FY21, net worth of the company should rise to INR 1.5 billion from INR 312 million at the end of FY20.

Current Quarter Updates

- Company signed a definitive agreement with private equity funds managed by Turning Leaf Asset Management (TLAM) and promoter group Wilson Holdings Private Limited to infuse USD 14.5 million of capital into the company at a value of USD 39.5 million.
- We have been able to successfully win the trust of our lenders and borrowers in these times, which is a noteworthy achievement.
 - Dhanvarsha got a term loan from a large state-owned bank on April 29th. The company now has two extremely reputable lenders on its roster with more on the way.
 - Existing liquidity of INR 120 Mn and unused debt line of INR 150 Mn will enable lending to existing robust pipeline. An additional INR 500 Mn liquidity in the offing for on-ward lending.
- Dhanvarsha re-commenced lending operations in the last week of May post the COVID-19 outbreak and disbursed loans to borrowers in the Medical, Kirana & General Stores and services industry whose businesses have withstood the challenge of COVID-19.
- The company is making significant strides in collaborating with various partners and stakeholders alike for future periods. Some of the examples include medical associations, healthcare network providers, education institutions, and grocery & retail digital platforms.

Equity Infusion in Dhanvarsha

- In a move that will materially boost the company's net worth, Turning Leaf Asset Management (TLAF) has entered into a definitive agreement to acquire 21.5% stake in Dhanvarsha by infusing USD 8.5 Mn in the company.
- As part of the transaction, the promoter group Wilson Holding Private Limited will also simultaneously infuse USD
 6 Mn equivalent in INR into the company and convert INR 103 Mn of existing debt into equity in the company.
- Subject to customary closing conditions, post infusion Dhanvarsha will boast of net-worth in excess of INR 1.5 billion, which is a significant milestone for the company.

	PARTICULARS	Pre-Issue		Post-Issue		
	-	NO. OF	% HOLDING	NO. OF	% HOLDING	
		SECURITIES		SECURITIES		
Α	EQUITY SHARE					
	Promoter	84,57,400	52.32	93,82,827	34.76	
	Public Shareholder(s)	58,25,556	36.04	58,25,556	21.58	
В	CONVERTIBLE					
	SECURITIES (CCDs)					
	Promoter	0	0.00	40,97,035	15.18	
	Investor	0	0.00	58,02,850	21.50	
С	OTHERS (ESOPS)					
	Dhanvarsha ESOP Plan	18,82,244	11.64	18,82,244	6.97	
	2018					
	TOTAL	1,61,65,200	100.00	2,69,90,512	100.00	

*Total promoter shareholding would be 49.94% post capital infusion. Investor would be at 21.5%

Dhanvarsha 5 Year Strategy

- Our goal is to make a significant impact in the lives of MSME entrepreneurs by providing them access to timely, sustainable and affordable credit & financial services tools. We want to help achieve financial inclusion with a greater social purpose to build social capital.
- 02

With debt lines starting to open for the company from reputed lenders and impending infusion of equity capital soon, we aim to grow AUM and earnings significantly by March 2024 and support the growth of priority sector in India with low risk products and strategies targeting daily cash flow generating businesses.

- Because on building a resilient business with diversified revenue streams (fund and non fund based) in a capital efficient manner and mitigate risk of cyclical fluctuations.
- 04

Furthermore, through our technology platform that caters to the fragmented DSA channel, we strive to significantly enhance efficiencies for DSA's through improved turn-around time via aggregation, curation and reduced leakage.

05

With extremely strong governance standards represented by an illustrious and completely independent Board, our goal is to create a 'best in class' tech enabled financial services institution geared largely to India's MSME segment.

Company Governance & Mission

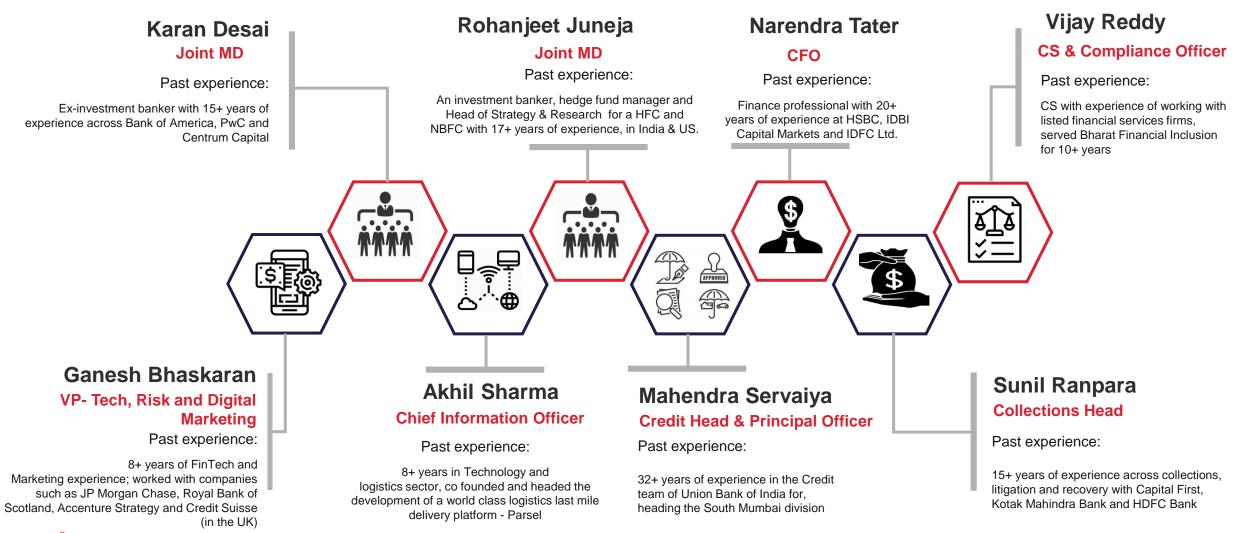
Focus on Governance & Best Practices

HIGH GOVERNANCE STANDARDS

Completely Independent Board

Rakesh Sethi	Ashish Dalal	Rajiv Kapoor	Nirmal Momaya	Stat Audit	Haribhakti & Co
Non-Executive Chairman	Non-Executive Director	Independent Director	Independent Director	Internal Audit	Bansal Bansal & Co.
Past experience:	Past experience:	Past experience:	Past experience:	Secretarial Audit	Bhandari & Co.
Over 38+ years of experience, Ex CMD of Allahabad Bank, ED of PNB	Founder, Dalal & Shah, a leading audit firm, subsequently acquired by PwC	Former Senior executive at VISA Inc. 36+ years experience in corporate advisory, consulting, sales and marketing.	Entrepreneur with 30+ years of experience BoD at Camlin Life Sciences	No Related Party Loans	Dedicated Collections Cell, headed by a legal expert
Manjari Kacker	KP Raghuvanshi	Karan Desai	Rohanjeet Juneja	PRUDENT LENDING PRACTICES	
Independent Director	Independent Director	Joint MD	Joint MD		
Past experience:	Past experience:	Past experience:	Past experience:	Loans above ₹ 1 Crore to be approved by BoD	
IRS professional Retired as Member of the CBDT, in the rank of Special Secretary to the	1980 batch IPS Officer Served as Commissioner of Police (Thane) from 2011-14 Currently Strategic Advisor to	Ex-investment banker with 15+ years of experience across Bank of America, PwC and Centrum Capital	An investment banker, hedge fund manager and Head of Strategy & Research for an HFC and NBFC with 17+ years of experience, in India & US	Loans above ₹ 50 lakhs to be approved by credit committee headed by the Chairman	
Govt. of India	RBI			Soft Approva	rwriting Approach, Is via tech algorithms retained in-house.

Dhanvarsha Backed by Seasoned Board & Management Team





Our Mission & Vision We don't just lend money. We enable businesses by lending 'hand', 'head' & 'heart' We are true business partners to our customers For us, businesses are communities first. We help build 'Social Capital' We give equal Importance to both 'Social' & 'Capital'



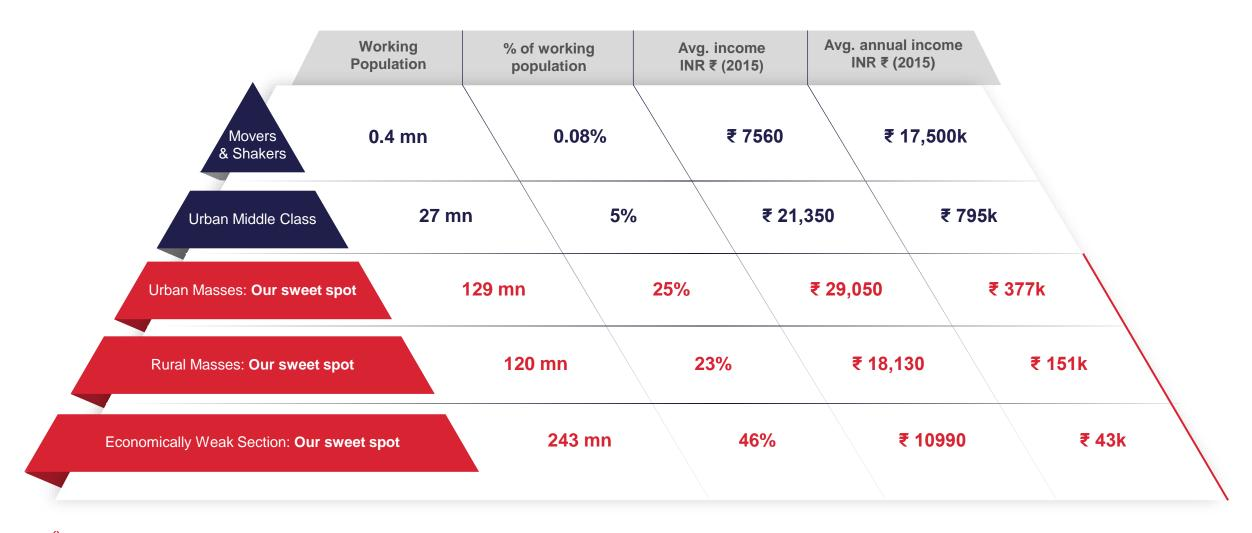
Sample Client Business Images





Dhanvarsha Finvest Ltd.

SME and MSME's Comprise almost 70% of India's Working Population



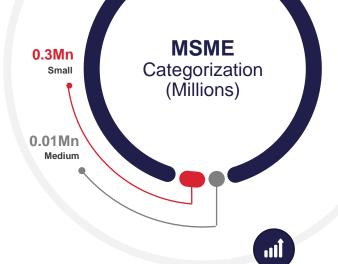
Providing Dhanvarsha an Opportunity to Make a Big Social Impact

63 million Micro Enterprises

\$

Q

Machinery investment less than ₹ 25 lakhs form 99% of MSMEs



MSMEs accounted for over INR 40k bn to India's Gross Value Added (GVA) in 2015-16

The MSME sector employs **111 million people, of which 24% are female**, creating massive potential for social growth

Contribute to **99%** of India's Gross Domestic Product (GDP)

Employs over **111 million people** or more than 20% of the employable population in the country



Dhanvarsha Finvest Ltd.

2nd Floor, Building No.4, Wilson House,

Old Nagardas Road, Andheri (East), Mumbai - 400 069.